POLANIK Poland, Życzliwa 11 97-300 Piotrków Trybunalski tel. +48 44 646 44 81 tel. +48 44 648 50 89 fax +48 44 646 43 58 e-mail: info@polanik.com www.polanik.com



Technical Specification Instruction manual

Pole vault competition landing area

T-978



File: 2016-06-02

Product support Paweł Ciechanowski p.ciechanowski@polanik.com POLANIK Poland, Życzliwa 11 97-300 Piotrków Trybunalski e-mail: info@polanik.com www.polanik.com



Thank you for choosing POLANIK landing area.

Safe assembly and use

ATTENTION! VACCUM PACKED PRODUCT – UNPACK IMMEDIATELY AFTER DELIVERY

- Before you start to assemble and use the landing area please read this manual carefully and store the manual in a safe place for further reference. Polanik Sp. z o. o. shall not be liable for any cage damages which are the result of the failure to follow this manual.
- Unauthorized copying of this manual, in whole or in part, is prohibited.
- The contents of this manual are subject to change without notice.
- Warning! The sports equipment produced by Polanik Sp. z o. o. is designed for athletics training and use in sports competitions only. Please pay special attention when using the product, misuse of athletics equipment can cause serious injury or in extreme cases even death. That is why training and use during sports events have to be always supervised by authorized sports personnel. In no event shall Polanik Sp. z o. o. be liable for any special, incidental, indirect or consequential damages in connection with the purchase or use of POLANIK products or costs over the original cost of the product.
- Specific warranty terms:
 - 1) The use of the landing area outdoors requires a waterproof cover and a landing area platform for proper insulation from the ground. Failure to follow the above restrictions results in the loss of the warranty rights.
 - 2) The top pad of the landing area is equipped with a spike resistant mesh fabric. The mesh fabric is designed to protect the landing area against spikes used by jumpers. While landing and walking on the top pad the spikes go through the mesh fabric and do not damage the surface. One <u>must not</u> shuffle the spikes on the mesh fabric, because under high crosswise stress caused by moving the spikes without lifting the feet, it may happen that the top pad will be torn. The damages of the top pad caused by careless sliding the pikes on the top pad surface are excluded from the warranty and can be removed in course of payable repair or replacement of the landing area elements.

Contents

Chapter	Page
I. General description and use	3
II. Technical data	4
III. Packing and transport	6
IV. Preparing for first use	6
V. Assembly	7
VI. Operating	8
VII. Maintenance	8
VIII. Storing	8
IX. Declaration	9
X. IAAF certificate	10

I. General description and use


s

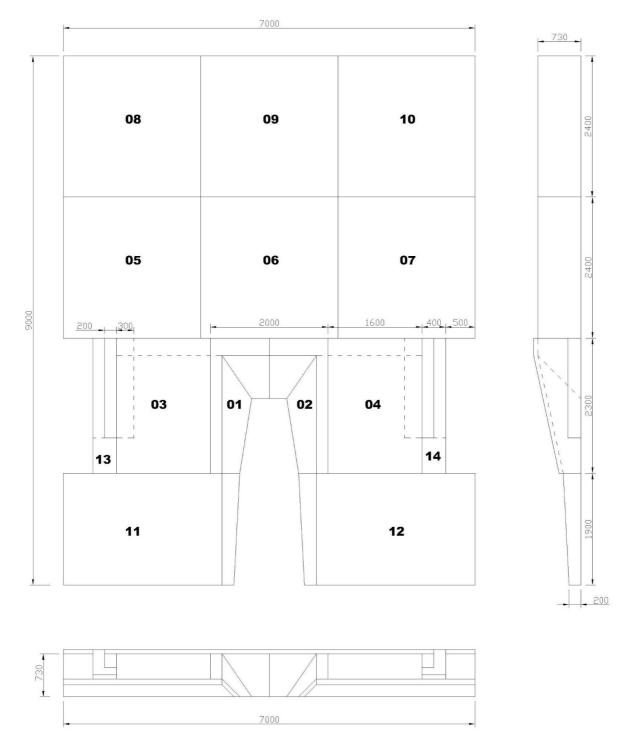
POLANIK landing area T-978 is the top quality sports equipment which is designed to secure jumpers and absorb impact energy of a jumper's landing after take off and flight in pole vault competition and training. Main features:

	IAAF certified	j spik	e resistant mesh of top e	fabric on both sides lement	
	CERTIFIED PRODU				
stainless stee	I hooks and D-rings	advanced 3-la constru		jacquard webbing belt metal self-lockin	
		3			
	handles made of very webbi			g – PVC fabric made of vith two vinyl layers	
	MIAN				

II. Technical data

Code	T-978	
Туре	competition, certified, pole vault, type 11 of EN 12503-2	
Dimensions length/ width/ height [m]	9 / 7 / 0,8	
Net weight [kg]	740 kg	
Number of segments [pcs]	15	
Spike resistant surface	upper and bottom side of top segment fastened to landing area with stainless steel hooks and D-rings	
Segment outer covering	PVC fabric made of polyester with two vinyl layers	
Internal segment construction	advanced 3-layer, air chamber, made of high quality PUR foam	
Way of segment linking	jacquard webbing belts equipped with metal self-locking buckles	
Way of waterproof cover fastening	metal hooks and D-rings	
Handles	handles made of very strong jacquard webbing, strong envelope stitching	





Dimensions [mm]

III. Packing and transport

Seg. no.	Description	Weight [kg]	length L [m]	width B [m]	height H [m]
01	pole vault box surrounding pad left	19	1,1	0,7	0
02	pole vault box surrounding pad right	19	1,1	0,7	C
03	Wedge panel	40	1,6	0,6	C
04	Wedge panel	40	1,6	0,6	(
05	Main segment	75	2,3	0,8	(
06	Main segment	75	2,3	0,8	(
07	Main segment	75	2,3	0,8	(
08	Main segment	75	2,3	0,8	(
09	Main segment	75	2,3	0,8	(
10	Main segment	75	2,3	0,8	(
11	Front panel	33	1,9	0,5	(
12	Front panel	33	1,9	0,5	(
13	Side panel	10	2,3	0,4	(
14	Side panel	10	2,3	0,4	(
15	Top spike resistant pad	115	2	1	
	Total volume [m ³]		15,43	·	
Total gross weight [kg]			769		


*Please note that the dimensions can differ from the above table in the range of +/- 7%.

IV. Preparing for first use

The landing area segments are vacuum packed <u>only</u> for transport. Please unpack them immediately after delivery and leave them in a roofed place for few hours, so that they can return to their original shapes. **Storing vacuum packed landing area segments may cause permanent damages in their internal structures.** When the landing area elements return to their original dimensions, you can place them in a pole vault field. The field surface should be even, smooth and without any obstacles. If you use the landing area outdoors, you should also provide: a special waterproof cover P-978 to protect the landing area against unfavourable weather conditions and a modular platform ST-9x7 to insulate the landing area from the ground.

V. Assembly

To assemble the landing area please follow the below steps:







the segments using the snap hooks and D-rings, now the landing area is ready for use.

VI. Operation

Stepping on the landing area and practising require special footwear designed for those purposes. Treading on the landing area in footwear with spikes is only allowed when the landing area is equipped with special spike resistant surface. Stepping on the landing areas in hard footwear or in shoes with heels is strongly prohibited. You <u>must not</u> put any tables, chairs, benches or any other objects whose unit pressure exceeds 1kg/1cm² on the landing area. If the landing area is moved from one place to another very often, it is recommended that a landing area cart should be used.

VII. Maintenance

Due to the hygiene requirements it is recommended that the landing area should be cleaned regularly with commonly available detergents. Before you start wiping the landing area, please try to clean a small spot on its bottom side in order to check the reaction with the PVC fabric.

VIII. Storing

The landing area segments can be stored <u>only</u> in a horizontal position. They cannot be bent or pressed by any objects during storing. That may deform the segments permanently. A storing facility should be clean and dry. It ought to provide min. temperature 5° C.

Even the best technical solutions cannot substitute for common sense. The usage of the product must take place under the supervision of qualified coaches. The producer shall not be liable for any incidents caused by the improper assembly or its misuse. The producer reserves the right to introduce without warning changes in product constructions and colours.



IX. Declaration

1) No. 2011-11-24

2) Issuer's name: POLANIK Sp. z o. o.

Issuer's address: Zyczliwa 11, 97-300 Piotrkow

Tryb. 3) Object of declaration:

Position	Description	Code
1	Competition pole vault landing area 9 x 7 x 0,8 [m]	T-978

4) The object of declaration described above is in conformity with the requirements of the following documents:

Document No.	Title	Edition/Date of issue	Position
PN-EN 12503-2 type 11	Sports mats – Part 2: Pole vault and high jump mats, safety requirements	April 2004	All above

5) Declaration for:

Additional Information BUYER and USER

Signed for and in behalf of: POLANIK

2014-07-21 Piotrkow Tryb. (Date and place of issue)

Pawel Ciechanowski Product Manager

6)(Name, function)

.....

(Signature or equivalent authorized by the issuer)

X. IAAF certificate

International Association of Athletics Federations
Product Certificate The IAAF is pleased to certify hereby that the following product:
Product's Trade Name: Landing area, Pole Vault, Competition Description, Colour / Absolute Thickness:
9m x 7m x 0.80m, Various Company Name, Country: Polanik Sp. z o. o Sp. K., POL Catalogue Number:
T-978 IAAF Certification Number: E-08-0518
meets the dimensional requirements for use in all international athletics competitions. It is for the purchaser to determine the item's fitness for the purpose based on his knowledge of the local conditions and use.
Valid from: 1 April 2016
Until the last day of: April 2020 This certificate is issued in accordance with the terms and conditions of the IAAF Certification System of track and field facilities, implements and competition equipment.
SEBASTIAN COE IAAF President JORGE SALCEDO
IAAF President IAAF Technical Committee Chairman