tel. +48 44 646 44 81 tel. +48 44 648 50 89 fax +48 44 646 43 58 e-mail: info@polanik.com www.polanik.com



TECHNICAL SPECIFICATION INSTALLATION MANUAL

Modular pole vault box "2 in 1"

PVBOX14-M



File: 2014-12-02

PRODUCT SUPPORT Pawel Ciechanowski p.ciechanowski@polanik.com

tel. +48 44 646 44 81 tel. +48 44 648 50 89 fax +48 44 646 43 58

e-mail: info@polanik.com www.polanik.com

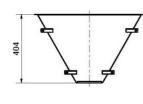


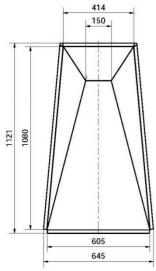
I. General description and use

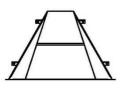
PVBOX14-M is the competition pole vault box set which consists of two boxes, one is designed especially for training and the other one is for competitions PVBOX14-N. The training box PVBOX14-T, which is put into the concrete foundation, is deeper than a standard competition pole vault box. The deeper box helps athletes to develop a correct technique of putting the vaulting pole. The training box works also as an installation base to fasten the competition box.

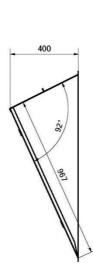
II. Technical specification


Code	PVBOX14-M
Туре	competition and training "2 in 1"
Set elements	PVBOX14-N (IAAF no E-14-0818) = 1pc; PVBOX14-T = 1pc
Material	stainless steel
Training box PVBOX14-T	depth 400 mm, to be embedded in concrete
Competition box PVBOX14-N	depth 200 mm, to be installed in the training box with stainless steel screws











Training box PVBOX14-T







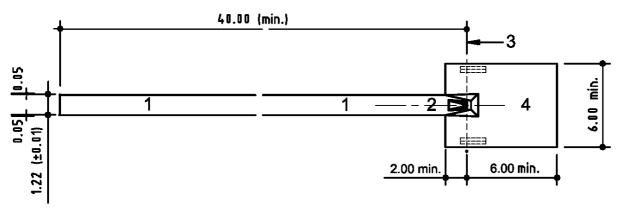
0

tel. +48 44 646 44 81 tel. +48 44 648 50 89 fax +48 44 646 43 58 e-mail: info@polanik.com www.polanik.com



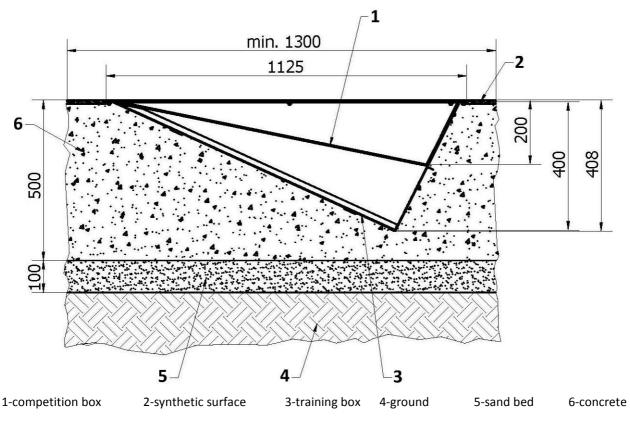
III. Installation

The training box (deeper one with special handles to block in concrete) is ready for embedding after delivery. According to the rules of the International Association of Athletics Federations (IAAF) the box (2) should be mounted in the distance of 40 metres measured from the beginning of the runway (1) to the 0-line (3) – see the drawing below.



Pole Vault runway, dimensions in [m]

Before embedding please make sure that the competition box is screwed to the training box. The top surface of the modular box edges is on the same level as the synthetic surface of the runway (see the drawing below).



PVBOX14-M installed in the runway, dimensions in [mm]

tel. +48 44 646 44 81 tel. +48 44 648 50 89 fax +48 44 646 43 58 e-mail: info@polanik.com www.polanik.com



IV. Operation and maintenance

The box that is installed outdoor is subject to unfavourable weather conditions. Therefore to protect it against dirt Polanik pole vault box cover (product code PVCOVER-S, see image below) or Polanik pole vault box lid flush mount (product code PVLID-S, see image below) must be used during idle periods.





PVCOVER-S

PVLID-S

The inside of the box can be cleaned with commonly available detergents. The product does not require any additional maintenance proceedings.

Even the best technical solutions cannot substitute for common sense. The usage of the product must take place under the supervision of qualified coaches. The producer shall not be liable for any incidents caused by the improper installation or its misuse.

tel. +48 44 646 44 81 tel. +48 44 648 50 89 fax +48 44 646 43 58 e-mail: info@polanik.com www.polanik.com



V. IAAF certificate

Product
Certificate
The IAAF is pleased to certify hereby that the following product:
Product's Trade Name:
Fixed equipment, Pole Vault box Competition
Description, Colour / Absolute Thickness: Stainless steel, mounted on training box, Metal
Company Name, Country:
Polanik Sp. z o. o., POL Catalogue Number:
PVBOX14-N
IAAF Certification Number:
E-14-0818
meets the dimensional requirements for use in all international athletics competitions.
It is for the purchaser to determine the item's fitness for the purpose based on his knowledge of the local conditions and use.
Valid from: 1 December 2014
Until the last day of: December 2018
This certificate is issued in accordance with the terms and conditions of the IAAF Certification System of track and field facilities, implements and competition equipment.
Λ
Piller Piller
//////h prover
ESSAR GABRIEL JORGE SALCEDO
IAAF General Secretary IAAF Technical Committee Chairman